Accepting Award Letters in Ho'oulu Kaiāulu Parent Portal (HKPP)

You will receive an email from ksrc@ksbe.edu advising you that your award requires acceptance.

Navigate to: https://webapp.ksbe.edu/ParentPortal/Login.aspx

If you are a new user, use the NEW HKPP USERS CLICK HERE button to create an account.



If you are a returning user, login. To reset your password, use Forgot your Password? link.

Review Parent Certification and Authorization, and click Yes to proceed.

Ho'oulu Kaiāulu - Parent Portal

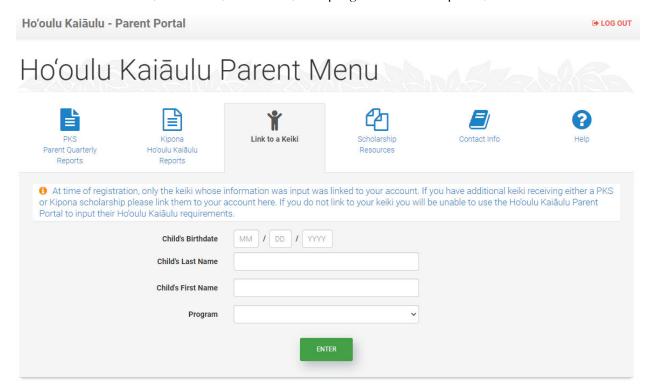
→ LOG OUT

Parent Certification and Authorization

I certify that the information provided herein is complete and correct to the best of my knowledge. If I provide false or misleading information, Kamehameha Schools reserves the right to terminate the scholarship award provided for my keiki. I understand Kamehameha Schools reserves the right to audit the information provided to determine its accuracy.

Click on Link to a keiki:

Enter child's birthdate, last name, first name, and program (PKS or Kipona), and click Enter.

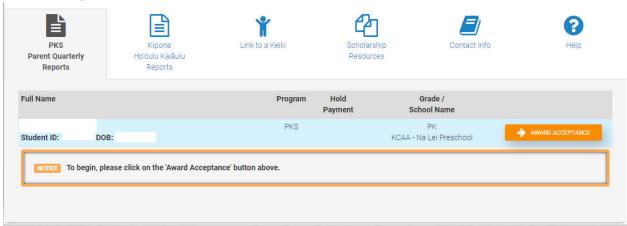


A green banner will appear if your child is linked successfully.

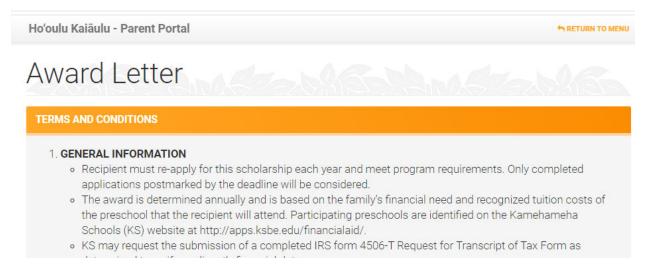
Hint: If you are unable to link your child, try removing symbols or diacritical marks from keiki's name.



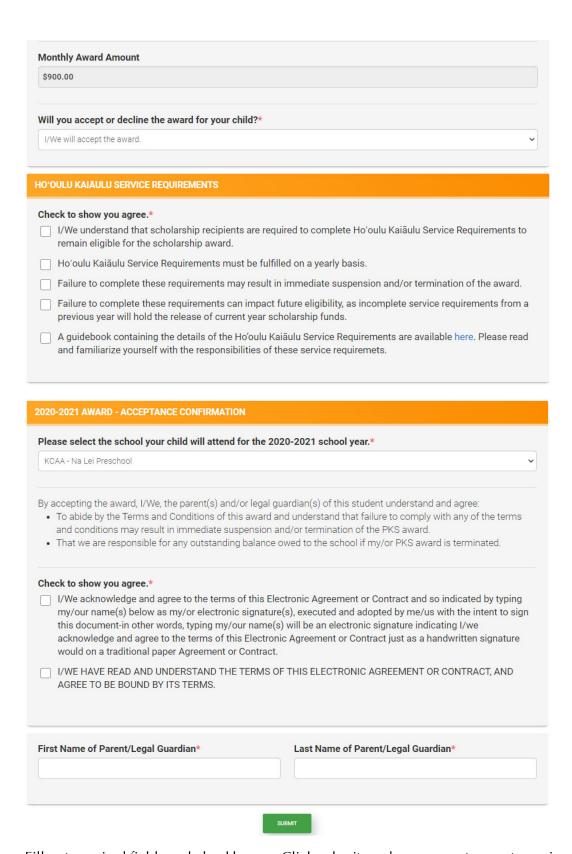
Click on PKS Parent Quarterly Reports or Kipona Ho'oulu Kaiāulu Reports (depending on scholarship your keiki is receiving). You should see your linked keiki listed. Click on orange Award Acceptance button.



After clicking Award Acceptance, review Terms & Conditions of award.



Scroll down page to view award amount, and accept or decline scholarship for your child.



Fill out required fields and checkboxes. Click submit, and your parent acceptance is complete. Mahalo!